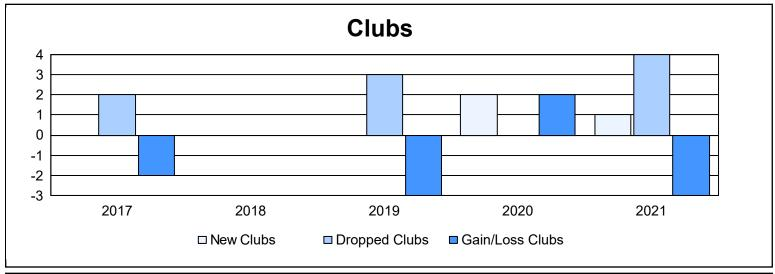
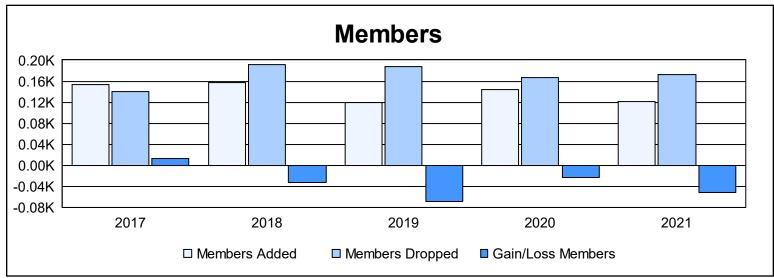
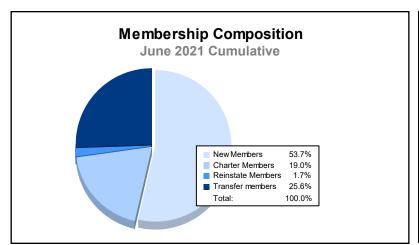
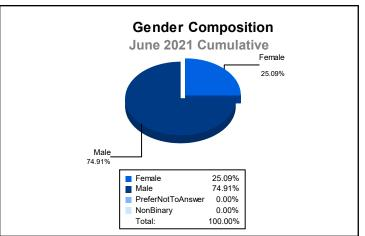
District 103 W As of June 2021 Cumulative

Year	New Clubs	Dropped Clubs	Gain/ Loss Clubs	New Members	Charter Members	Reinstate Members	Transfer Members	Total Member Added	Total Members Dropped	Gain/ Loss Members
2016-2017	0	2	-2	128	1	6	18	153	140	13
2017-2018	0	0	0	126	2	7	23	158	191	-33
2018-2019	0	3	-3	95	0	10	15	120	188	-68
2019-2020	2	0	2	68	49	9	17	143	166	-23
2020-2021	1	4	-3	65	23	2	31	121	172	-51
Average	1	2	-1	96	15	7	21	139	171	-32









MBR0065 Page 2 of 2 8/17/2021 9:40:20AM